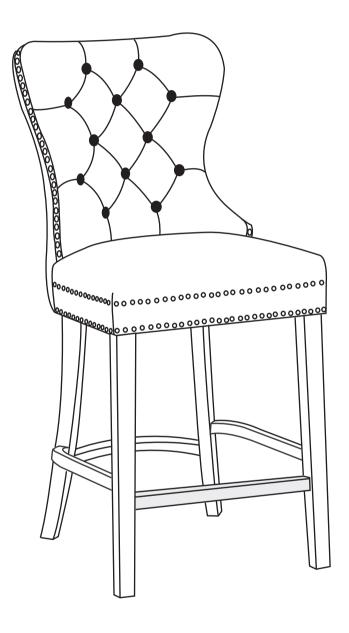
# WARNING: To avoid serious personal injury:

- Carefully and strictly follow assembly instructions. Improper assembly of furniture can result in structural failure, instability of the product, or tip-over.
- Monitor and carefully control the assembly components. These include small
  parts and hardware that may present a choking hazard to small children.
  Bob's furniture should be assembled only by responsible adults and children
  should not be involved in the assembly process.
- Where provided, wall mounting hardware should always be used as
  prescribed in these instructions to anchor furniture to wall. Proper use of the
  wall mounting hardware can significantly reduce the potential for furniture
  tip-over and crushing injuries.

# INSTRUCTION MANUAL

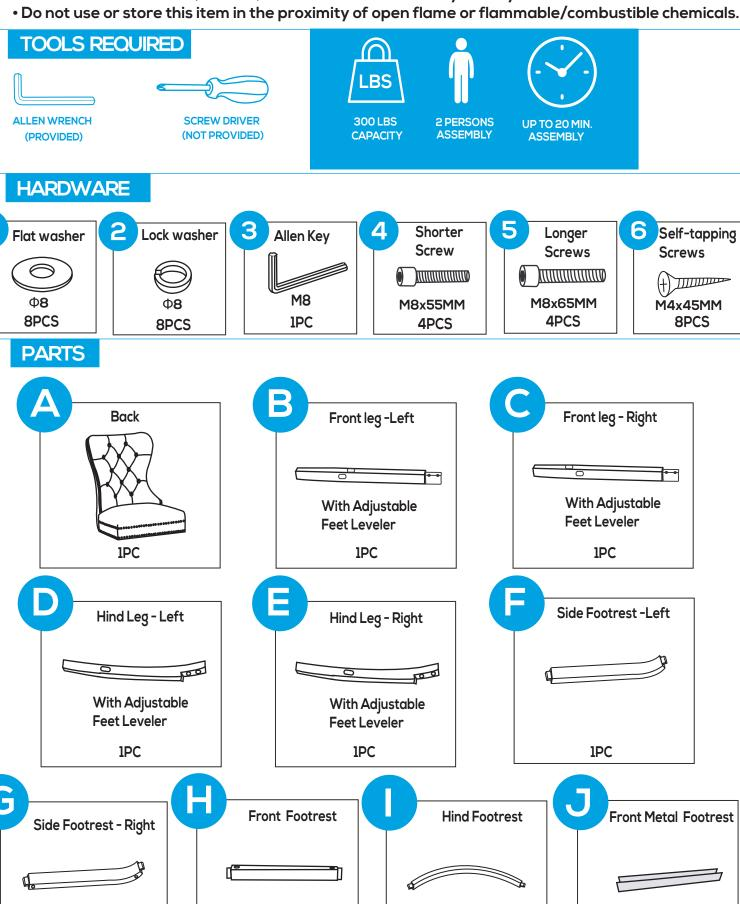


24" Tufted Velvet Bar Stool SKU: ID403-24

# (!) CARE & MAINTENANCE

1PC

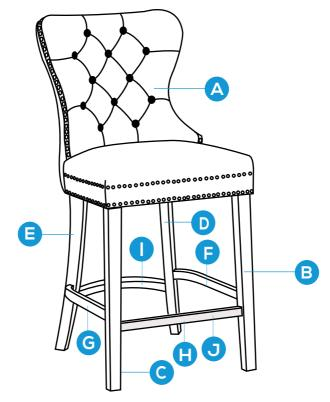
- Be careful when assembly, avoid hurting the paint .
- Clean the dust with lukewarm water, mild detergent & soft cloth.
- Firmly secure all bolts before use, do not use any part of this item as a step ladder.
- Reconfirm that all bolts, screws, and nuts are secure every 90 days.

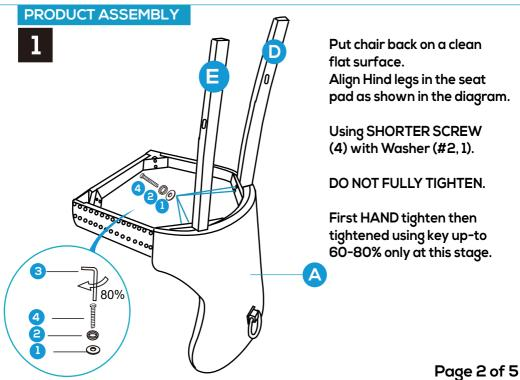


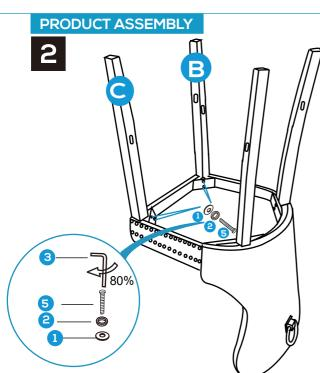
1PC

1PC

1PC



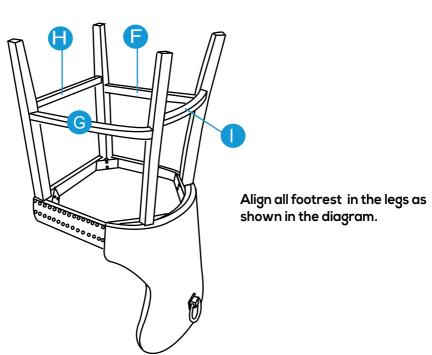




Align front legs in the seat pad as shown in the diagram.
Using LONGER SCREW (5) with Washer (#2,1).

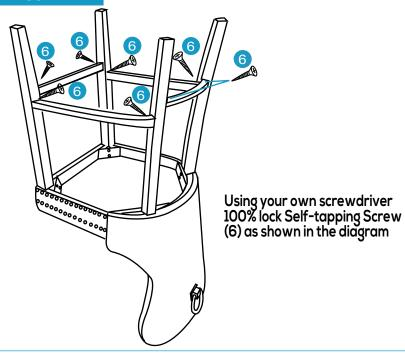
DO NOT FULLY TIGHTEN. First HAND tighten then tightened using key up-to 60-80% only at this stage.

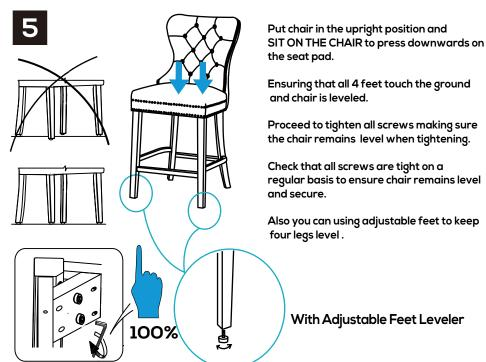
3



### **PRODUCT ASSEMBLY**

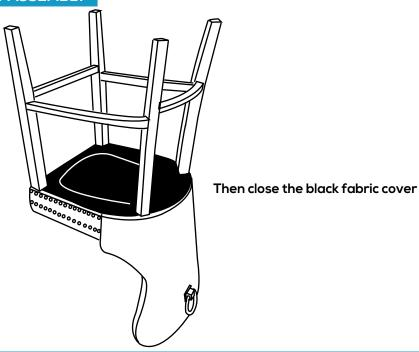






### **PRODUCT ASSEMBLY**





7

